



Open voice door entry monitor for flush mounting, surface wall mounting and desktop mounting with 4" and 3.5" TFT LCD colour display



Open voice door entry monitor for flush mounting, surface wall mounting and desktop mounting with 4" and 3.5" TFT LCD colour display









# The **beauty** of communication

State-of-the-art, slim monitor: small in size, huge in appeal. Just one centimetre thick, this monitor has a distinctive style that transforms an everyday object into a piece of designer furnishing, capable of enhancing any home. Wall-mountable with vertical tilt facility, the video intercom is both elegant and functional, perfect for both the home or workplace thanks to its singular, fashionable design.

4" - 3.5" TFT LCD

colour display

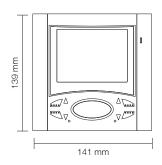


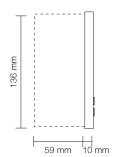




4" - 3.5"

**TFT LCD** colour display







Monitor installation requires flush-mounted back box type 6149 or kit R660 for plasterboard walls.





Maximum tilt equals total flexibility. The non-intercom version of video interphones with 4" and 3.5" monitor have an adjustable display to ensure consistently perfect viewing for all users.

# Expand your horizons

- 4" and 3.5" TFT LCD display with maximum resolution and contrast possible for this format.
- Made of thermoplastic.
- Available in white, titanium or brushed steel finishes.
- Crystal-clear audio quality with loudspeaker ideally positioned for maximum acoustic performance.
- Eight buttons dedicated to the main video door entry functions.
- Possibility of operating auxiliary functions in the Two-Wire and Digibus versions, or intercommunicating calls in the Two-Wire version.
- Green LED "door open" signal.
- Privacy function which disables the ringtone. With the ringtone mute activated, in the Two-Wire and Digibus versions, a red LED will signal up to 5 unanswered calls by flashing a corresponding number of times.

Open voice door entry monitor for flush mounting, surface wall mounting and desktop mounting with 4" and 3.5" TFT LCD colour display

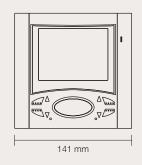


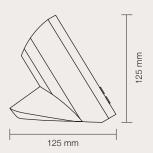
The desktop version is supplied with 2 metre cable, socket and removable plug.

# Beyond all imagination

The high-performance, highly efficient 6600 desktop open voice monitor captures immediate attention thanks to the ability of Elvox's designers to keep pace with the constant changes in contemporary tastes.

Also available in the intercom version, that can be used to link one or more groups without altering the main line and without blocking the rest of the system.





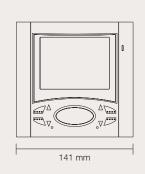
# Surface wall-mounting version





# Eye-catching appeal

The graceful forms, meticulously crafted and elegantly understated, make the Elvox door entry monitor a genuine designer furnishing accessory to personalise the modern home. The surface wall-mounting version of the 6600 series open voice door entry monitor is 4 cm thick and can easily be fitted anywhere thanks to the quick coupling of the surface wall-mounting bracket.





Open voice door entry monitor for flush mounting, surface wall mounting and desktop mounting with 4" and 3.5" TFT LCD colour display







### VIDEO DOOR ENTRY UNIT

# EDWIX


White code 660x/ - code 670x/



Titanium code 660x/37 - code 670x/37



Brushed steel code 660x/40 - code 670x/40



**AUDIO DOOR ENTRY UNIT** 



White code 660x/AU - code 670x/AU

# INTERCOMMUNICATING\* VIDEO DOOR ENTRY UNIT



White code 661x/ - code 671x/



Titanium code 661x/37 - code 671x/37



Brushed steel code 661x/40 - code 671x/40

### INTERCOMMUNICATING\* AUDIO DOOR ENTRY UNIT



White code 661x/AU - code 671x/AU

# Free your imagination

Metallic and painted finishes. A vast range of solutions that provides plenty of scope for personalisation based on one's own taste and creativity, thereby transforming a technical device into a novel furnishing accessory.







Type 6149
6800 series back box
Square back box (8P) for the 6800, 6600 and 6300 series. Dimensions: 136x136x59 mm



**Type R660**Fixing kit for 6600 series flush-mounting video entry systems for gypsum plasterboard walls.





Open voice door entry monitor for flush mounting, surface wall mounting and desktop mounting with 4" and 3.5" TFT LCD colour display

Code Description

### 6600 series monitors

Dual-channel open voice door entry monitor in thermoplastic with TFT LCD colour monitor and loudspeaker for electronic call. Equipped with 8 standard push-buttons for: lock release, auxiliary services (stair light), conversation, internal audio volume control, ringtone volume control and mute, ringtone selection, brightness control plus a removable terminal block. Supplied with illuminated indicators: red LED to indicate ringtone mute and green LED to indicate door open, when connected to a suitable lock or door.

Available colours: white (standard item, e.g. 6600), titanium (code .../37 e.g. 6600/37) and brushed steel (code .../40 e.g. 6600/40).

### 6600 series video door entry units for Two-Wire technology

6621

Flush-mounting door entry monitor with 3.5" TFT LCD colour screen and vertical tilt facility. Installation requires a flush-mounting back box art. 6149.

Colour: white

Dimensions: 141x139x10 mm + 45 mm (flush-mounted).

The monitor must be used with power supply unit type 6922 or 6923.

Flush-mounting door entry monitor with 3.5" TFT LCD colour screen (no tilt facility). Equipped with 6 additional programmable push-buttons, as well as the 8 standard push-buttons, for intercom calls or for auxiliary services. For installation, requires flush-mount back box art. 6149.

Colour: white.

Dimensions: 141x139x10 mm + 45 mm (flush-mounted)

The monitor must be used with power supply unit type 6922 or 6923.



6721 Surface wall-mounting door entry monitor with 3.5" TFT LCD colour screen and vertical tilt facility. Supplied with wall fixing bracket.

ity. Supplied with wall fixing bra-Colour: white.

Dimensions: 141x139x40 mm.

The monitor must be used with power supply unit type 6922 or 6923.



6711 Surface wall-mounting door entry monitor with 3.5" TFT LCD colour screen (no tilt facility). Equipped with 6 additional programmable push-buttons, as well as the 8 standard push-but-

tons, for intercom calls or for auxiliary services. Supplied with wall fixing bracket.

Colour: white.

Dimensions: 141x139x40

The monitor must be used with power supply unit type 6922 or 6923.



662C Desktop monitor with 3.5" TFT LCD colour screen, vertical tilt facility, supplied with 2 metre

cable, socket and removable plug.

Colour: white.

Dimensions: 141x125x125 mm.

The monitor must be used with power supply unit type 6922 or 6923.



61C Desktop monitor with 3.5" TFT LCD colour screen (no tilt facility), supplied with 2 metre cable, socket and removable plug. Equipped with 6 additional programmable push-buttons, as well as the 8 standard push-buttons, for intercom calls or for auxiliary services.

Colour: white.

Dimensions: 141x125x125 mm.

The monitor must be used with power supply unit type 6922 or 6923.



Code Description

### 6600 series video door entry units for Digibus technology



Flush-mounting door entry monitor with 4" TFT LCD colour screen, vertical tilt facility, microcontroller for 4 or 8-digit encoding/decoding. For installation, requires flush-mounting back box art. 6149. Colour: white.

Dimensions: 141x139x10 mm + 45 mm (flush-mounted). The monitor must be used with power supply unit type 6948.

Flush-mounting door entry monitor with 3.5" TFT LCD colour screen, vertical tilt facility, microcontroller for 4 or 8-digit encoding/decoding. For installation, requires flush-mounting back box

art. 6149. Colour: white.

Dimensions: 141x139x10 mm + 45 mm (flush-mounted). The monitor must be used with power supply unit type 6948.



6614 Flush-mounting door entry monitor with 3.5" TFT LCD colour screen (no tilt facility), microcontroller for 4 or 8-digit encoding/decoding. Equipped with 6 additional programmable buttons, as well as the 8 standard buttons, for auxiliary services. For installation, requires flush-mount back box art. 6149. Colour: white.

Dimensions: 141x139x10 mm + 45 mm (flush-mounted). The monitor must be used with power supply unit type 6948.



Surface wall-mounting door entry monitor with 4" TFT LCD colour screen, vertical tilt facility, microcontroller for 4 or 8-digit encoding/decoding. Supplied with wall fixing bracket. Colour:

Dimensions: 141x139x40 mm

The monitor must be used with power supply unit type 6948.

6724 Surface wall-mounting door entry monitor with 3.5" TFT LCD colour screen, vertical tilt facility, microcontroller for 4 or 8-digit encoding/decoding. Supplied with wall fixing bracket. Colour: white.

Dimensions: 141x139x40 mm.

The monitor must be used with power supply unit type 6948.



Surface wall-mounting door entry monitor with 3.5" TFT LCD colour screen (no tilt facility), microcontroller for 4 or 8-digit encoding/decoding. Equipped with 6 additional programmable buttons, as well as the 8 standard buttons, for auxiliary services. Supplied with wall fixing bracket.

Dimensions: 141x139x40 mm

The monitor must be used with power supply unit type 6948.



Desktop monitor with 4" TFT LCD colour screen, vertical tilt facility, microcontroller for 4 or 8-digit encoding/decoding. Supplied with 2 metre cable with 13 conductors + 1 coaxial, and removable plug and socket.

Colour: white.

Dimensions: 141x125x125 mm.

The monitor must be used with power supply unit type 6948.

Flush-mounting door entry monitor with 3.5" TFT LCD colour screen (no tilt facility), microcontroller for 4 or 8-digit encoding/decoding. Supplied with 2 metre cable with 13 conductors + 1

coaxial, and removable plug and socket.

Colour: white.

Dimensions: 141x125x125 mm

The monitor must be used with power supply unit type 6948.

Open voice door entry monitor for flush mounting, surface wall mounting and desktop mounting with 4" and 3.5" TFT LCD colour display

Code Description



### 6600 series video door entry units for Sound System technology

6600 Flush-mounting door entry monitor with 4" TFT LCD colour screen and vertical tilt facility.

Installation requires flush-mounting back box art. 6149. Colour: white.

Dimensions: 141x139x10 mm + 45 mm (flush-mounted).

The monitor must be used with power supply unit type 6680.

6620 Flush-mounting door entry monitor with 3.5" TFT LCD colour screen and vertical tilt facility.

For installation, requires flush-mount back box art. 6149.

Colour: white.

Dimensions: 141x139x10 mm + 45 mm (flush-mounted). The monitor must be used with power supply unit type 6680.

6700 Surface wall-mounting door entry monitor with 4" TFT LCD colour screen and vertical tilt facility.

Supplied with wall fixing bracket.

Colour: white.

Dimensions: 141x139x40 mm

The monitor must be used with power supply unit type 6680.

6720 Surface wall-mounting door entry monitor with 3.5" TFT LCD colour screen and vertical tilt facil-

ity. Supplied with wall fixing bracket.

Colour: white.

Dimensions: 141x139x40 mm.

The monitor must be used with power supply unit type 6680.



660A Desktop monitor with 4" TFT LCD colour screen and vertical tilt facility. Supplied with 2 metre

cable with 13 conductors + 1 coaxial, and removable plug and socket.

Colour: white.

Dimensions: 141x125x125 mm.

The monitor must be used with power supply unit type 6680.

### 6600 series audio door entry units

Two-channel open voice audio door entry unit in thermoplastic with loudspeaker for electronic call. Equipped with 8 standard push-buttons for: lock release, self-start, auxiliary services (stair light), conversation, internal audio volume control, ringtone volume control and mute, ringtone selection plus a removable terminal block. Supplied with illuminated indicators: red LED to indicate ringtone mute and green LED to indicate door open, when connected to a suitable lock or door.

Available colours: white (standard item, e.g. 6600/AU), titanium (code .../AU.37 e.g. 6600/AU.37) and brushed steel (code .../AU.40 e.g. 6600/AU.40).



### 6600 series audio door entry units for Two-Wire technology

**6601/AU** Flush-mounting interphone. For installation, requires flush-mount back box art. 6149.

Colour: white.

Dimensions: 141x139x10 mm + 45 mm (flush-mounted)

The interphone must be used with power supply unit type 6922 or 6923.



**6611/AU** Flush-mounting interphone. Equipped with 6 additional programmable buttons, as well as the 8

standard buttons, for intercom calls or auxiliary services. For installation, requires flush-mount back box art. 6149.

Colour: white.

Dimensions: 141x139x10 mm + 45 mm (flush-mounted).

The interphone must be used with power supply unit type 6922 or 6923.



Code Description

701/ALL Surface wall-mounting interphone Supplied with wall

**6701/AU** Surface wall-mounting interphone. Supplied with wall fixing bracket.

Colour: white

Dimensions: 141x139x40 mm

The interphone must be used with power supply unit type 6922 or 6923.



6711/AU Surface wall-mounting interphone. Equipped with 6 additional programmable buttons, as well

as the 8 standard buttons, for intercom calls or auxiliary services. Supplied with wall fixing

bracket. Colour: white. Dimensions: 141x139x40

The interphone must be used with power supply unit type 6922 or 6923.



**660C/AU** Desktop interphone, supplied with 2 metre cable, socket and removable plug.

Colour: white.

Dimensions: 141x125x125 mm.

The interphone must be used with power supply unit type 6922 or 6923.



### 6600 series audio door entry units for Digibus technology

**6604/AU** Flush-mounting interphone with microcontroller for 4 or 8-digit encoding/decoding.

For installation, requires flush-mounting back box art. 6149.

Colour: white.

Dimensions: 141x139x10 mm + 45 mm (flush-mounted).

The interphone must be used with power supply unit type 6941 or 6948.



Surface wall-mounting interphone with microcontroller for 4 or 8-digit encoding/decoding.

Supplied with wall fixing bracket.

Colour: white.

Dimensions: 141x139x40 mm

The interphone must be used with power supply unit type 6941 or 6948.



660D/AU Desktop interphone with microcontroller for 4 or 8-digit encoding/decoding. Supplied with 2

metre cable with 13 conductors + 1 coaxial, and removable plug and socket.

Colour: white.

Dimensions: 141x125x125 mm.

The interphone must be used with power supply unit type 6941 or 6948.



### 6600 series audio door entry units for Sound System technology

6600/AU

6704/AU

Flush-mounting interphone. For installation, requires flush-mounting back box art. 6149.

Colour: white.

Dimensions: 141x139x10 mm + 45 mm (flush-mounted).

The interphone must be used with power supply unit type 931+6582+170/001 or 6680.



**6700/AU** Surface wall-mounting interphone. Supplied with wall fixing bracket.

Colour: white.

Dimensions: 141x139x40 mm

The interphone must be used with power supply unit type 931+6582+170/001 or 6680.



**660A/AU** Supplied with 2 metre cable with 13 conductors + 1 coaxial, and removable plug and socket.

Colour: white.

Dimensions: 141x125x125 mm.

The interphone must be used with power supply unit type 931+6582+170/001 or 6680.

Open voice door entry monitor for flush mounting, surface wall mounting and desktop mounting with 4" and 3.5" TFT LCD colour display

Code

Description

### 6600 series Two-Wire video door entry kit and 8000 series panel



Colour video door entry kit comprising: 1 8000 series flush-mounting panel in light grey with 1 call button (type 89F5/C1 + 9192 + 8092), complete with colour video camera, speech unit and "ENGAGED-PLEASE WAIT" indicator, 1 6600 series flush-mounting monitor in white with  $3.5\mbox{"}$  TFT LCD colour screen and flush-mounting back box (type 6621 + 6149), 1 6922 power





Colour video door entry kit comprising: 1 8000 series flush-mounting panel in light grey with 1 call button (type 89F5/C1 + 9192 + 8092), complete with colour video camera, speech unit and without "ENGAGED-PLEASE WAIT" indicator, 1 6600 series flush-mounting monitor in white with 3.5" TFT LCD colour screen, 6 additional push-buttons and flush-mounting back box (type 6611 + 6149), 1 6922 power supply unit.

### 6600 series Two-Wire video door entry kit and 1200 series panel





Colour video door entry kit comprising: 1 1200 series flush-mounting panel in stainless steel with 1 call button (type 1221 + 12F5 + 9192), complete with colour video camera, speech unit and without "ENGAGED-PLEASE WAIT" indicator, 1 6600 series flush-mounting monitor in white with 3.5" TFT LCD colour screen, 6 additional push-buttons and flush-mounting back box (type 6611 + 6149), 1 6922 power supply unit.

# Video door entry kits



Code

Description

### 6600 series Sound System video door entry kit and 8000 series panel



Colour video door entry kit comprising: 1 8000 series flush-mounting panel in light grey with 1 call button (type 8719+80C1+8082+9192), 1 colour video camera with speech unit type 559C, 1 6600 series flush-mounting monitor in white with 4" TFT LCD colour screen and flush-mounting back box (type 6600+6149), 1 6680 power supply unit.



67CG

Colour video door entry kit comprising: 1 8000 series flush-mounting panel in light grey with 1 call button (type 8T19+80C1+8082+9192), 1 colour video camera with speech unit type 559C, 1 6600 series flush-mounting monitor in white with 4" TFT LCD colour screen (type 6700), 1 6680 power supply unit.




Colour video door entry kit comprising: 1 8000 series flush-mounting panel in light grey with 2 call buttons (type 8T19+80C2+8082+9192), 1 colour video camera with speech unit type 559C, 2 6600 series flush-mounting monitors in white with 4" TFT LCD colour screen (type 6700), 1 6680 power supply unit.





Colour video door entry kit comprising: 1 1200 series flush-mounting panel in stainless steel with 1 call button (type 1221 + R200 + R260 + 9192), 1 colour video camera with speech unit type 559B, 1 6600 series flush-mounting monitor in white with 4" TFT LCD colour screen and flush-mounting back box (type 6600 + 6149), 1 6680 power supply unit.







Via Pontarola, 14/a 35011 Campodarsego PD - Italy Tel. +39 049 920 2511 Fax +39 049 920 2601 www.elvox.com - elvoxexp@elvox.com